## **CDP SCORE REPORT - WATER SECURITY 2023**



#### Voestalpine AG

Region Europe

Country/Area Austria

**Questionnaire** Steel

**Activity Group** Metal smelting, refining & forming

The CDP Score Report allows companies to understand their score and indicate which categories require attention to reach higher scoring levels. This enables companies to progress towards environmental stewardship through benchmarking and comparison with peers, in order to continuously improve their Water governance. Investors will additionally receive a copy of the CDP Score Report upon request. For further feedback please contact your account manager or your key CDP contact.

#### Your CDP score

### Average performance







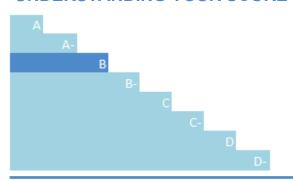


Metal smelting, refining & forming

**Europe** 

Global Average

#### UNDERSTANDING YOUR SCORE REPORT



Voestalpine AG received a B which is in the Management band. This is higher than the Europe regional average of C, and higher than the Metal smelting, refining & forming sector average of C.

Leadership (A/A-): Implementing current best practices

Management (B/B-): Taking coordinated action on water issues

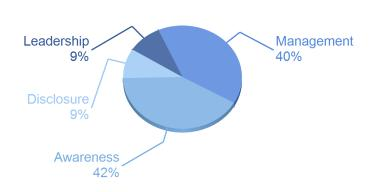
Awareness (C/C-): Knowledge of impacts on, and of, water issues

Disclosure (D/D-): Transparent about water issues

#### **ACTIVITY GROUP PERFORMANCE**

Metal smelting, refining & forming

Your company is amongst 40% of companies that reached Management level in your Activity Group.



A sample of A-list companies from your Activity Group:

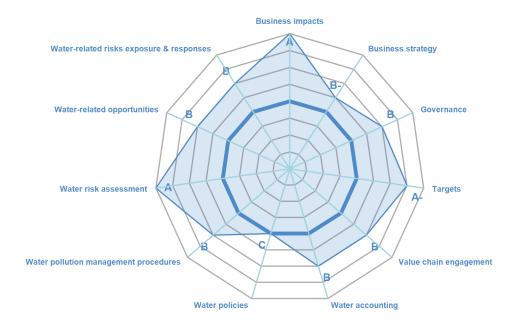
There are no A-List companies in your Activity Group. View the <u>full\_global A List</u>

<sup>\*</sup>Please note that the peer group average scores are compiled with only investor-requested company scores

# **CDP SCORE REPORT - WATER SECURITY 2023**



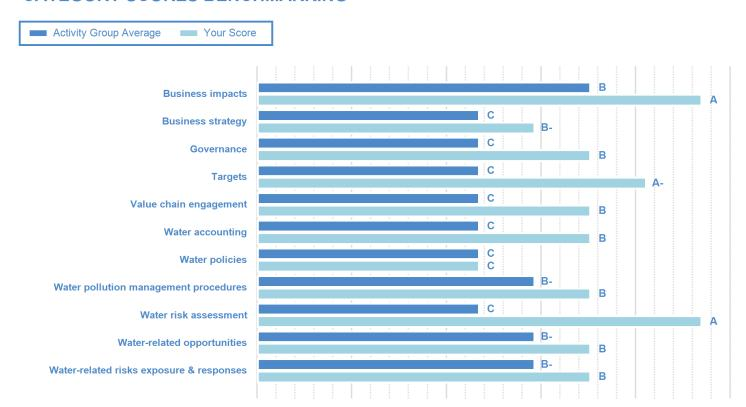
#### **CATEGORY SCORES**



If a company scored a C or below, they will not have been scored for Management or Leadership points (the dark blue line represents this).

Please download the 'CDP Scoring Introduction' for more information.

#### **CATEGORY SCORES BENCHMARKING**



Each category score in the bar chart represents the progression within each scoring level. Some categories have not been included for category score breakdown as either not enough questions feed into these categories to give a representative score or they are not scored at both Management and Leadership levels. Scoring categories are groupings of questions by topic. They are sub-groups of the 2023 questionnaire modules and are consistent across all sectors. Weighting applied to each category varies across sectors to highlight the areas most important to environmental stewardship in specific sectors.

To find out more about category weightings for each sector, please download the 'CDP Scoring Categories and Weighting' documents.